

FOR IMMEDIATE RELEASE February 7, 2012 **MEDIA CONTACT:** Caroline Witherspoon or Lindsay McClelland Becker Communications, Inc. (808) 533-4165

HONOLULU BOARD OF REALTORS[®] RELEASES JANUARY RESIDENTIAL RESALES STATISTICS

HONOLULU — The Honolulu Board of REALTORS[®] released resale figures today for the month of January. According to the analysis conducted by the Board, using data collected from its computerized Multiple Listing Service (MLS) system, the statistics are:

	Single-Fa	mily Home R	esales											
	Number of <u>Sales</u>	This Month Compared To	Median* Sales Price	This Month Compared To										
January 2012	175		\$618,900											
January 2011	199	-12.1%	\$570,000	+8.6%										
	Condominium Resales													
	Number of	This Month	Median*	This Month										
	Sales	Compared To	Sales Price	Compared To										
January 2012	270		\$305,000											
January 2011	265	+1.9%	\$291,000	+4.8%										
*Median pr	ice means half the p	rices were above and	half below the given j	price.										

During January, sales of 175 single-family homes and 270 condominiums were reported through the Board's MLS, a decrease of 12.1 percent and an increase of 1.9 percent, respectively, for single-family homes and condominiums from January 2011. The median price paid for island properties in January was \$618,900 for single-family homes and \$305,000 for condominiums, increases of 8.6 percent and 1.9 percent, respectively, compared to the same month last year. According to the *Days on Market* indicator, sales for single-family homes closed at a slower pace last month compared to a year ago with single-family properties listing for 50 days, up from 38; condominiums closed at a quicker pace, listing for 45 days, down from 49.

- - more - -

News Release/ January 2012 Housing Statistics February 7, 2012 Page 2

"January's numbers are extremely encouraging and it's great to be able to start off the New Year with positive signs of market recovery," said Joe Paikai, president of the Honolulu Board of REALTORS[®]. "For the last five months, we've seen a steady increase in the median cost of single-family homes and higher-end condos are also moving well. In fact, 16 percent of condos sold in January surpassed the \$500,000 price range."

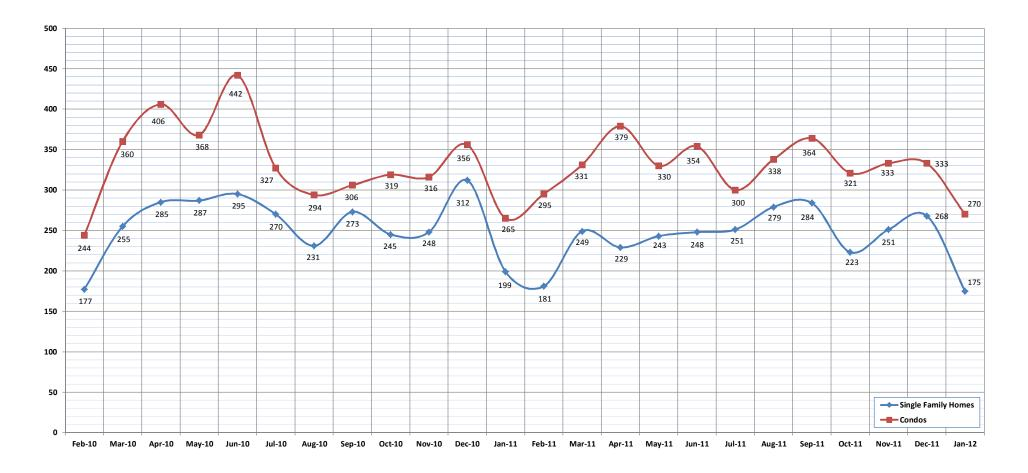
The public is encouraged to visit the Board's Internet web site at www.HiCentral.com to see what's happening in the housing market. The public has the ability to search through Oahu single-family home and condominium listings, available for sale and for rent, and to see a comprehensive guide of homes that will be open to visit this Sunday. All searches can be done by geographic location, price range or both. HiCentral.com provides useful information about buying and selling real estate in Hawaii.

Established in 1922, the Honolulu Board of REALTORS® is one of the largest of 1,600 boards of REALTORS® in the nation and, with over 5,600 members, the largest trade organization on Oahu. Membership is available to licensed real estate brokers, agents, property managers, appraisers, counselors and others engaged in all aspects of the real estate industry pledged to adhere to a strict Code of Ethics and Standards of Practice. For more information, call (808) 732-3000 or visit www.HiCentral.com.

(This report reflects information about resales of existing properties only and does not include new home sales. All of the MLS information is compiled from sales reported during the cited months; this data is known only after closing of escrow. The time delay between the signing of a sales contract and the closing of escrow is usually between one and three months.)

###

Closed Sales Single Family Homes and Condos OAHU, HAWAII

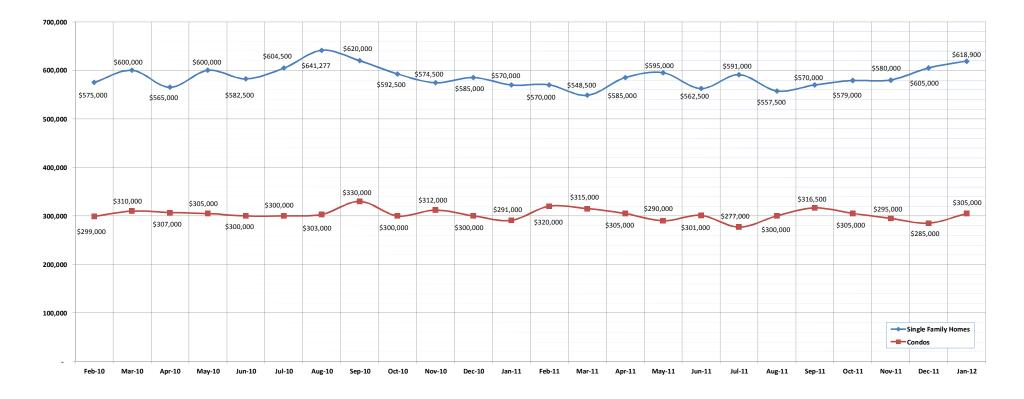


	Feb-10	Mar-10	Apr-10	May-10	Jun-10	Jul-10	Aug-10	Sep-10	Oct-10	Nov-10	Dec-10	Jan-11	Feb-11	Mar-11	Apr-11	May-11	Jun-11	Jul-11	Aug-11	Sep-11	Oct-11	Nov-11	Dec-11	Jan-12
Closed Sales: Single Family Homes	177	255	285	287	295	270	231	273	245	248	312	199	181	249	229	243	248	251	279	284	223	251	268	175
Closed Sales: Condos	244	360	406	368	442	327	294	306	319	316	356	265	295	331	379	330	354	300	338	364	321	333	333	270
Closed Sales: Total	421	615	691	655	737	597	525	579	564	564	668	464	476	580	608	573	602	551	617	648	544	584	601	445

SOURCE: Honolulu Board of REALTORS®, compiled from MLS data.



Median Sales Price Single Family Homes and Condos OAHU, HAWAII

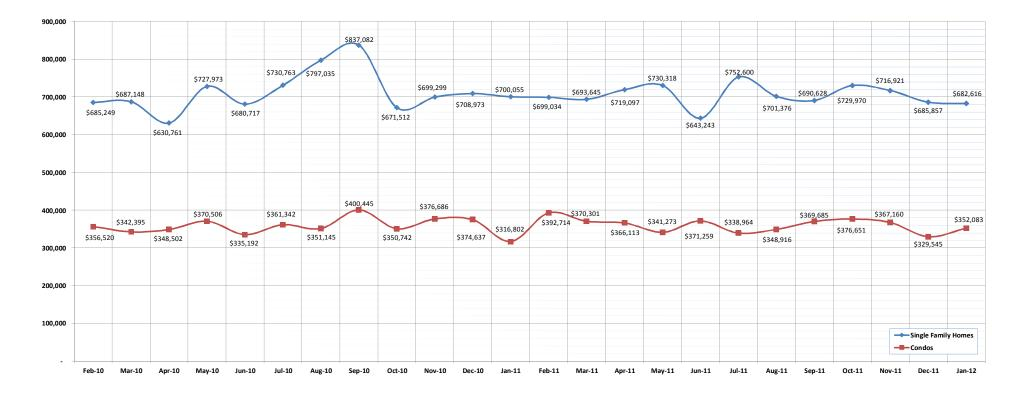


		Feb-10	Mar-10	Apr-10	May-10	Jun-10	Jul-10	Aug-10	Sep-10	Oct-10	Nov-10	Dec-10	Jan-11	Feb-11	Mar-11	Apr-11	May-11	Jun-11	Jul-11	Aug-11	Sep-11	Oct-11	Nov-11	Dec-11	Jan-12
Median Sales	es Price : SFH	575,000	600,000	565,000	600,000	582,500	604,500	641,277	620,000	592,500	574,500	585,000	570,000	570,000	548,500	585,000	595,000	562,500	591,000	557,500	570,000	579,000	580,000	605,000	618,900
Median Sales	s Price: Condos	299,000	310,000	307,000	305,000	300,000	300,000	303,000	330,000	300,000	312,000	300,000	291,000	320,000	315,000	305,000	290,000	301,000	277,000	300,000	316,500	305,000	295,000	285,000	305,000



SOURCE: Honolulu Board of REALTORS®, compiled from MLS data.

Average Sales Price Single Family Homes and Condos OAHU, HAWAII



	Feb-10	Mar-10	Apr-10	May-10	Jun-10	Jul-10	Aug-10	Sep-10	Oct-10	Nov-10	Dec-10	Jan-11	Feb-11	Mar-11	Apr-11	May-11	Jun-11	Jul-11	Aug-11	Sep-11	Oct-11	Nov-11	Dec-11	Jan-12
Average Sales Price: SFH	685,249	687,148	630,761	727,973	680,717	730,763	797,035	837,082	671,512	699,299	708,973	700,055	699,034	693,645	719,097	730,318	643,243	752,600	701,376	690,628	729,970	716,921	685,857	682,616
Average Sales Price: Condos	356,520	342,395	348,502	370,506	335,192	361,342	351,145	400,445	350,742	376,686	374,637	316,802	392,714	370,301	366,113	341,273	371,259	338,964	348,916	369,685	376,651	367,160	329,545	352,083

